Technical Data for BASIS 2 Mass Flow Meters and Controllers

100 sccm full scale through **100 slpm** full scale

Standard specifications. Consult Alicat for available options.



+1 (888) 290-6060 **** alicat.com/basis2 **(**

ACCURACY READINGS							
Fluids	Air, N ₂ , O ₂ , CH ₄	He, H ₂	Ar	CO ₂ , N ₂ O			
Mass flow accuracy ¹	± 1.5% reading or ± 0.2% full scale ²	± 1.8% full scale	± 1.5% reading or ± 0.5% full scale ²	100 SCCM – 2 SLPM: 1.5% reading or 0.5% full scale ² 5 – 20 SLPM: 2.0% reading or 1.0% full scale ² 50 – 100 SLPM: 3.0% reading or 2.0% full scale ²			

¹ Stated accuracy is at calibration conditions, after tare, under equilibrium conditions, includes repeatability and linearity.

² Whichever is greater.

SENSOR AND CONTROL PERFORMANCE						
Flow repeatability (2σ)	± 0.25% reading or ± 0.05% of full scale					
Control and measurement range	0.1% – 100% of full scale (1,000:1 turndown ratio)					
Temperature sensitivity	Mass flow zero and span shift: ± 0.05% of reading per °C from calibration conditions					
Temperature accuracy	± 1.5 °C					
Operating temperature range	0 – 50°C (ambient and gas)					
Operating pressure range ³	Meters: 0 – 145 PSIG Controllers: Valve dependent LV08 valve: : 0 – 60 PSIG LV05 valve: 0 – 100 PSIG All other valves: 0 – 145 PSIG					
Valve function⁴	Normally closed					
Totalizer volume uncertainty	± 0.6% of reading in additional uncertainty					
Typical control response time ⁴	As fast as 100 ms (T63), flow rate dependent, user-adjustable					
Typical indication response time	< 6 ms, flow rate dependent					
Typical warm-up time	1 minute (5 minutes optimal)					

³ LV05 is default for 20 SLPM and LV08 is default for 5-10 SLPM. Custom valve sizing available to increase pressure rating.

⁴ Applies to controllers only.

MECHANICAL					
Wetted materials 300-series stainless steel, brass, hard-anodized aluminum, FKM, NBR, FR4, Si SiNx/Si, ABLEBOND®, 84-3J, PBT UL 94V-0, tin, copper					
Maximum pressure	Damage possible above 175 PSIG				
Relative humidity range 95%, non-condensing					
Ingress protection	IP40				
Mounting orientation sensitivity	Calibrated in horizontal mounting orientation				
Mounting holes	2× M3×0.5 threaded, \$\mathfrak{1}\$ 0.236" [6 mm]				

POWER AND COMMUNICATION						
Digital input and output options	RS-232 or RS-485					
Digital data update rate	As fast as 176 Hz, baud rate and system dependent					
Analog input and output	0-5Vdc or 4-20mA					
Analog update rate	400 Hz					
Analog signal accuracy	± 0.125% of full scale additional uncertainty Hz					
Electrical connection	6-pin JST GH					
Power requirements ⁵	Controller: 12–24 Vdc, 210 mA Meter: 12–24 Vdc, 12 mA					

 $^{{\}bf 5}$ Add 40 mA to power requirements if equipped with 4-20 mA analog output.

DOC-SPECS-BASIS· REV 17, January 2025

Technical Data for BASIS 2 Mass Flow Meters and Controllers

100 SCCM full scale through **100 SLPM** full scale



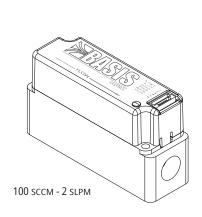
Standard specifications. Consult Alicat for available options.

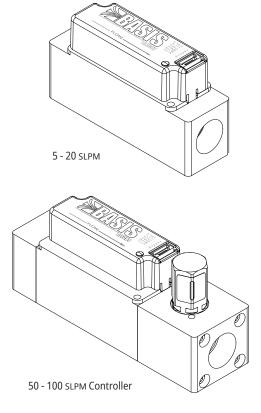
+1 (888) 290-6060	(
alicat.com/basis2	

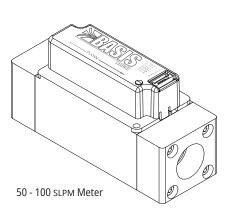
	FEATURES
STP reference conditions	0°C, 20°C, 25°C, 70°F and 1 atm available, user-configurable
Gas selection	9 user-selectable gases stored internally. Compatibility: Air, N ₂ , O ₂ , CH ₄ , Ar, CO ₂ , N ₂ O, He, H ₂
Valve overrides	Hold, exhaust
Status LED	Power, serial activity, error

RANGE-SPECIFIC TECHNICAL DATA								
Full scale flavo	Pressure drop at full scale when v	Duanananiana						
Full scale flow	Controller	Meter	Process connections					
100 sccм	15.0 mbar	0.2 mbar	1⁄8" NPT female or SAE 4					
200 sccм	45.0 mbar	0.5 mbar	1⁄8" NPT female or SAE 4					
500 sccм	6.0 mbar	1.5 mbar	1⁄8" NPT female or SAE 4					
1 SLPM	26.0 mbar	3.0 mbar	1⁄8" NPT female or SAE 4					
2 SLPM	80.0 mbar	10.0 mbar	1/8" NPT female or SAE 4					
5 SLPM	140.0 mbar	14.0 mbar	3%" NPT female or SAE 6					
10 SLPM	450.0 mbar	35.0 mbar	3%" NPT female or SAE 6					
20 SLPM	850.0 mbar	85.0 mbar	3%" NPT female or SAE 6					
50 SLPM	290.0 mbar	12.0 mbar	3%" NPT female or SAE 6					
100 SLPM	750.0 mbar	30.0 mbar	3%" NPT female or SAE 6					

Representative Examples







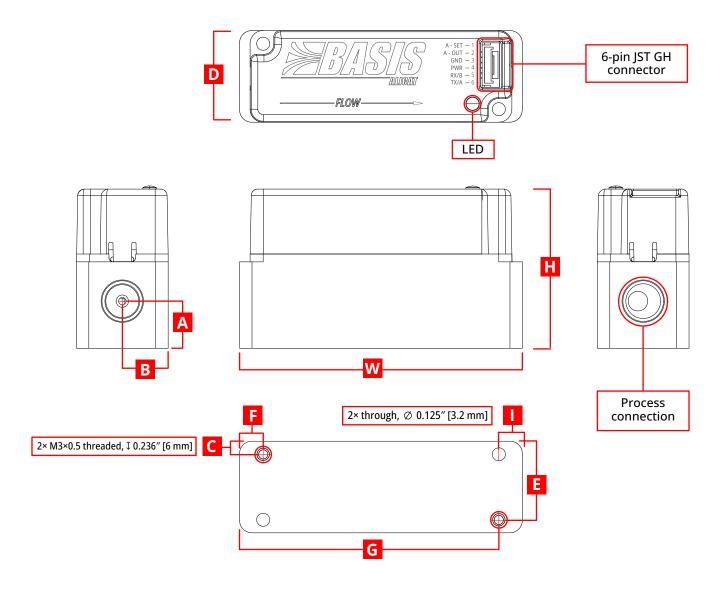
DOC-SPECS-BASIS- REV 17, January 2025

Technical Data for BASIS 2 Mass Flow Meters and Controllers

100 sccm full scale through **100 slpm** full scale

Standard specifications. Consult Alicat for available options.





DIMENSIONS									WEIGHT		
Full-scale flow	Width	Depth	Height	А	В	С	E	F	G	I	
100 SCCM – 2 SLPM	2.70″	0.88"	1.55″	0.45"	0.44"	0.14"	0.73″	0.27"	2.43"	0.23"	≈ 4.0 oz
	68.6 mm	22.23mm	39.4 mm	11.4 mm	11.1 mm	3.6 mm	18.6 mm	6.9 mm	61.8 mm	5.7 mm	≈ 116 g
F 20 ct 214	3.31″	1.00"	1.83"	0.58″	0.50"	0.15"	0.85″	0.47"	2.83"	0.52"	≈ 6.0 oz
5 – 20 SLPM	84.0 mm	25.4 mm	46.5 mm	14.8 mm	12.7 mm	3.7 mm	21.7 mm	12.0 mm	72.0 mm	13.1 mm	≈ 171 g
50 – 100 SLPM	3.75″	1.38"	1.91″	0.58″	1.5″	0.11"	1.27″	0.74"	3.01"	0.74"	≈ 9.5 oz
Meter	95.25 mm	35.0 mm	48.4 mm	14.7 mm	38.1 mm	2.7 mm	32.3 mm	18.8 mm	76.5 mm	17.5 mm	≈ 270 g
50 – 100 SLPM Controller	4.52"	1.38"	2.06"	0.58″	0.69"	0.11"	1.27″	0.74"	3.01″	1.5″	≈ 12.3 oz
	114.8 mm	35.0 mm	52.3 mm	14.7 mm	17.5 mm	2.7 mm	32.3 mm	18.7 mm	76.5 mm	38.1 mm	≈ 350 g